

### World Book Day Thursday 4th March 2021

### Timetable of events

9:00-10:00- Story Potato and ID CARD

10:00-10:15- Stop, Drop and Read

10:15-10:30-Break

10:30-11:00- Words and Pictures Session

11:00- 12:00- Max and the won't go to bed show

12:00-13:00 - Lunch

13:00-13:30 Write an alternative ending to a fairy tale. Purple Mash

13:30-14:00- Performing your story in different moods/tones/pace; happy, gloomy, quickly, slowly, quietly.

14:00-14:30-Create a corner bookmark/bookmark

14:30-15:00- Choose a task from the final slide and make a start.

https://www.worldbookday.com/event/words-pictures-bring-reading-to-life/

Send us your pictures as you complete the scheduled activities.





Decorate a potato as your favourite book

character





|                         | ID CARD<br>Name: | _ |  |  |
|-------------------------|------------------|---|--|--|
|                         | Likes/dislikes:  |   |  |  |
|                         |                  |   |  |  |
| Additional information: |                  |   |  |  |
| Signature:              |                  |   |  |  |
| ••••••                  | •••••            |   |  |  |
|                         |                  |   |  |  |

**Task 1:** Think about your favourite book character and decorate your potato as this character **Task 2:** Make a ID card to go with your character

# Max and the won't go to bed show



**Task 1:** Hear the story and follow the words with the reader.

**Task 2:** Story bag- Draw the key parts of the story, cut out and stick them onto a pebble, stone, building blocks or simply cut around the blue circle (on the following slide) and place in a bag.

**Task 3-** You are ready to retell the story. Remember to show your audience each picture/object with the picture as you retell the story.


Watch the video below:

https://www.worldbookday.com/videos/max-and-the-wont-go-to-bed-show/



## Story bag

Draw the key parts of the story, cut out and stick them onto a pebble, stone, building blocks or simply cut around the blue circle and place in a bag.



Choose a story, plan, write then rehearse. So that you can perform your ending to your family or send us a recording.

If you prefer you can choose your own fairy tale. You can complete this on Purple Mash.

#### Little Red Riding Hood Alternative Ending Story Plan

Can you plan an alternative version of the Little Red Riding Hood story?

Once upon a time, there was a girl called Little Red Riding Hood. She lived with her mother in a village near a forest.



#### Jack and the Beanstalk Alternative Ending Story Plan

Can you plan an alternative version of the Jack and the Beanstalk story?

Jack lived with his mother in a very old cottage. They were very poor so he sold his cow for some magic beans to a mysterious stranger.



One day, Little Red Riding Hood was walking through the woods and met a wolf.



Jack's mother was very angry and threw the beans into the garden. Overnight, the magic beans grew into a beanstalk and Jack climbed up it.




"Where are you going?" asked the wolf.



Where does the beanstalk take Jack and who does he meet?




What does she find when she gets there?



What does Jack take back to his mother?




What happens at the end of the story?



What happens at the end of the story?



### Corner Bookmarks




https://www.youtube.com/watch?v=YVkJPCp\_1UQ

World Book Day Bookmarks to copy or print, cut and colour.



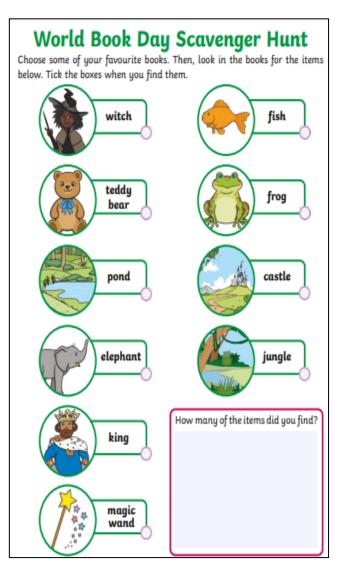






#### **Book Scavenger Hunt choose 1 to complete**

Rummage through all the children books you have at home and on Bug Club. See how many of the following items you can find and complete the chart below. Let us know how you got on!



| Item   | Book in which it was found | Page<br>number | Word, picture or both? |
|--|----------------------------|----------------|------------------------|
| Witch  |                            |                |                        |
| Elephant                                       |                            |                |                        |
| Porridge                                       |                            |                |                        |
| Duck   |                            |                |                        |
| Train  |                            |                |                        |
| Teddy Bear                                     |                            |                |                        |
| Bus  |                            |                |                        |
| Frog   |                            |                |                        |
| King   |                            |                |                        |
| A character shouting                           |                            |                |                        |
| A happy ending                                 |                            |                |                        |
| A surprise                                     |                            |                |                        |
| A moral or a<br>lesson which can<br>be learned |                            |                |                        |
| Something made<br>up                           |                            |                |                        |
| A mystery                                      |                            |                |                        |

To enter the competition, children need to write about Hope in **221 words or less**, choosing one of the following writing activities.



A paragraph or two about hope



A poem about hope



A letter on the theme of hope

Purple Mash have challenged children to an online competition. We have set you the template as a 2do. You can send your finished poem to the email below.

competitions@2simple.com.

Create a family story.

Each member adds a sentence every day. See how your story unfolds at the end of the week.

